







Expressing your business -The new Hyundai HD45

The new Hyundai HD45 has the power to deliver. The narrow 1760mm width fits to city streets and the high level of equipment fits it comfortably to your budget. Features such as the large wrap around front bumper with recessed fog lamps, optimally mounted wide angle rear view mirrors, clear glass headlamps and side indicator repeaters make it ideal for heavy traffic operation. Clean exterior styling and integrated details such as the drivers step and rear cab protection means it looks good too.

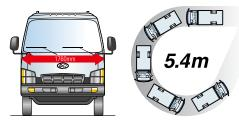


Fully equipped for your success

Heavy traffic and busy schedules are a fact of life. So inside the HD45 everything is focused on making life more convenient and comfortable for the driver and crew. Excellent driving vision, generous 1760mm width, car-like air management, wood grain trim, backlit instruments and superb ergonomics cut stress and fatigue. For the driver the curved control switch panel and perfectly placed gear shift means less wasted energy and more time saved. Three full size seats with generous leg and headroom, means time spent in the HD45 is exceptionally comfortable for everyone who enters it.

Perfect in tight situations

The narrow 1760mm width coupled with a turning circle of just 5.4 metres for the short wheelbase version means it handles narrow streets and crowded thoroughfares with room to spare.



Power & Tilt steering

Not every driver is the same size, or drives the same way, so the power steering features a tilting steering wheel for prefect driver positioning.







□ High back adjustable seats Supportive contoured high back seats add comfort and reduce driving fatigue. The design includes built-in headrests and both sliding and reclining adjustment. The durable upholstery materials are attractive and easy to clean.







Space for organizational efficiency

How much working time is spent looking for papers, maps or delivery notes? The HD 45 offers convenient door pockets, a capacious glove box, useful space under the audio and a driver's cup holder. It also features space saving ashtray and non-intrusive inner door handles to allow easier movement. The result is more convenient organization and more business efficiency.





Engineered to make light work of heavy duties

The HD45 is based upon a heat-treated, strengthened, ultra-rigid chassis. As box van or flatbed this provides the perfect platform for long, hard, economical use. With a choice of 2550mm or 2810mm wheelbase and a width of 1760mm the available loadspace is also impressive. The proven dependability Hyundai suspension, engines and transmissions makes it fit for hard work on the roughest streets. The HD45 is a real truck, compact in size but ready for real challenges.









□ High capacity axle and leaf suspension Generous 320 mm x 75mm brake linings (with The higher capacity axle and leaf suspension of HD45 exhibits outstanding durability and rigidity and maximize load carrying performance.

The compact truck that's **big on convenience**

You want your HD45 to work, perhaps even work the clock round. Hyundai have made routine servicing less time consuming. The 45 degree forward tilting cab gives excellent engine/transmission access, but the ease of maintenance certainly doesn't end there.

45°



Extra strong frame The HD45 is built upon a heat-treated steel chassis frame with cross member strengthening and new bolt type fastenings. These all work together against any flexing or twisting.



Utilities









The HD45 is devoted to your business needs

1. Radiator reservoir is installed on the inner side of the fender and is easily checked and replenished.

2. Washer Tank is mounted in a safe and secure location outside the rear panel where it can be easily checked and replenished.

3. Fuse Box is installed under the instrument panel and enables quick and easy check ups.

4. Tool box provides easy and convenient access to tools.

5. Fuel Tank Lock is ensuring a safe, secure, and comfortable operation.

6. Service Lamp circuit is located right beside the battery for convenient repair during the night time.




D4BB Engine 80ps/4,000rpm

Hyundai HD45 gives the powerful performance which is combined with exceptional reliability and durability. D4BB diesel engine delivers 80ps and 17kg.m of torque. That's enough for a top speed of 114kph, and the precise 5-speed transmission

delivers acceleration to stay with the traffic. Like every Hyundai engine it's built to give years of reliable service, to save you money and increase operating efficiency.

Displacement : 2,607cc Max Torque : 17kg.m/2,200rpm



SPECIFICATIONS

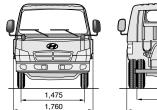
Models		HD 45				
Cab	Туре	Narrow				
	Width	1,760				
	Tilting Mechanism	Tilting Type				
Wheel Base		Short		Long		
Vehicle Type		Cargo	C/cab	Cargo	C/cab	
Dimensions (mr	n) - Approxim	ate				
Wheel Base		2,550		2,810		
Overall	Length	4,955	4,885	5,240	5,145	
	Width	1,885	1,870	1,885	1,870	
	height	2,230	2,180	2,230	2,180	
Wheel Tread	Front / Rear	1,475 / 1,435				
Overhang	Front / Rear	1,075 / 1,330	1,075 / 1,260	1,075 / 1,335	1,075 / 1,260	
Deck Size	Length	3,175	-	3,460	-	
	Width	1,790	-	1,790	-	
	height	400	-	400	-	
Min. Ground Clearance		190				
Calculated Perf	ormance					
Max. Speed	km/h	114				
Max. Gradeability	tanθ	0.304				
Min. Turning Radius	m	5.4		5.9		
Engine						
Model		D4BB				
Туре		Natural Aspiration, 4 Stroke Cycle, Water-Cooled, Indirect-injection Diesel Engine				
Number of Cylinder			,	4		
Piston Displacement (cc)		2,607				
Bore x Stroke (mm)		91.1 x 100				
Max. Power	(ps/rpm)	80 / 4,000				
Max. Torque	(kg.m / rpm)	17 / 2,200				
Emission Level Emission		Euro I				

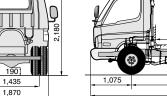
Models			HD 45		
WIGUEIS			ד שוו		
Clutch	Facing Size (Outside diameter, mm)		240		
Transmission	Model		RT-10 (Reinforced)		
	Туре		Floor Shift, 5 Speed Manual (5 Forward & 1 Reverse)		
Fuel tank	Capacity		65		
Frame	Main side rail (H x W x t, mm)		183 X 65 X 6t		
Axle					
Model			D2H		
Туре	Front / Rear		Reverse Eliot Type I Beam / Full Floating		
Capacity (kg)	Front / Rear		2,300 / 4,100		
Final Reduction Gear Ratio			5.714		
Tire & Wheel					
Туре			Rear Dual		
Tire	Front / Rear		6.50 X 16 - 10 PR (OPT: 6.50R16-10PR)		
Brake					
Service Bake (Lining Size, mm)	Front / Rear		Drum Type, Ø320 x 75 x 10 mm		
Parking Brake	Туре		Integral expanding type on propeller shaft at rear of transmission		
	Size		CTR Parking, Ø180 x 35 x 5.5mm		
Suspension					
Spring Size	Front		1,200 X 70 X 10t-2, 11t-2		
(LengthXWidthXThickness Number of leaves)	Rear	Main	1,200 X 70 X 10t-2, 11t-2		
		Helper	990 x 70 x 11t-3		


Annotations

1) Chassis cab weight includes weight of oil, fuel, coolant and spare tire carrier & bracket, spare tire but exclude standard tool set. 2) Some of the equipment illustrated or described in this catalogue may not be supplied as standard equipment and may be available at extra cost.

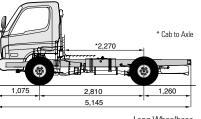
3) Hyundai Motor Co. reserves the right to change specifications and equipment without prior notice.







Short Wheelbase



LINE-UP



HD45 Narrow Cab, Long Wheelbase

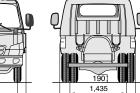


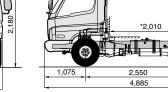
HD45 Narrow Cab, Short Wheelbase

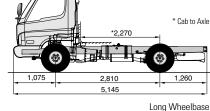
BODY COLOR & INTERIOR TRIM



BK (Blue)











Cloth

NEW THINKING, NEW POSSIBILITIES,

People's expectation toward individual mobility requires more than just a convenient means of transportation. The old understanding of cars has become outdated. A car represents individuals' lifestyles, and it became an integral part of their lives. At the same time, the automobile industry has experienced seismic change. Hyundai Motor Company has grown rapidly to become one of the largest automakers, backed by world class production capability and superior quality. We have now reached a point where we need a qualitative approach to bring bigger ideas and relevant solutions to our customers. This is an opportunity to move forward and we have developed a new brand slogan that encapsulates our willingness to take a big leap. Led by our new slogan and the new thinking underlying it, we will become a company that keeps challenging itself to unlock new possibilities for people and the planet.

Hyundai Motor Company www.hyundai.com

GEN. LHD 1104 ENG. WD-SH Copyright © 2011 Hyundai Motor Company. All Rights Reserved.